

1187 Alturas Drive Moscow, Idaho 83843 2088823567

Program Report



Economic Modeling Specialists, Inc. www.economicmodeling.com

EMSI

Region Info

Region: San Francisco larger MSA

County Areas: Alameda, California (6001), Contra Costa, California (6013), Marin, California (6041), San Francisco, California (6075), San Mateo, California (6081), Santa Clara, California (6085)

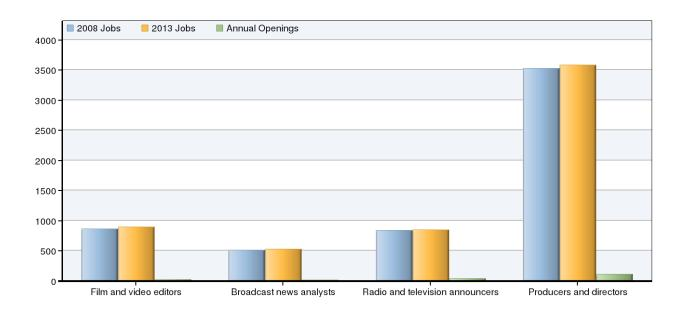
Executive Summary

	Program	
Radio (TOP 0604.10)		

Program Occupations
Producers and directors (SOC 27-2012)
Radio and television announcers (SOC 27-3011)
Broadcast news analysts (SOC 27-3021)
Film and video editors (SOC 27-4032)

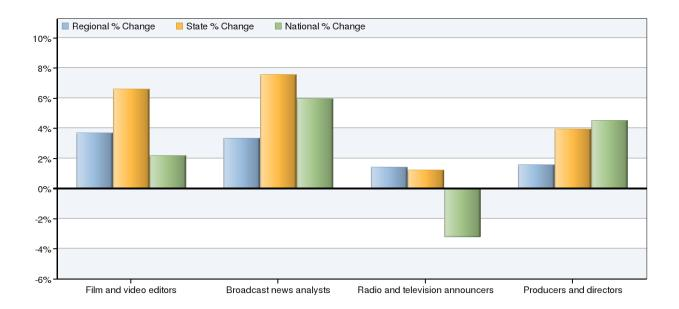
Summary	
2008 Occupational Jobs	5,742
2013 Occupational Jobs	5,859
Total Change	117
Total % Change	2%
2009 Median Hourly Earnings/Worker	\$19.14
Annual Openings	188
Total Replacement Jobs	825

Occupational Breakdown



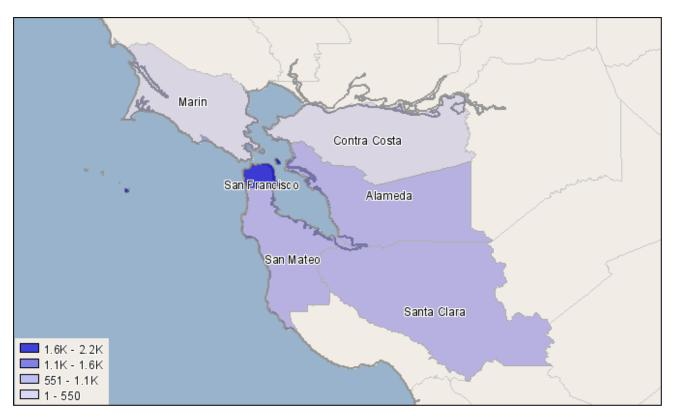
SOC	Description	2008	2013	Annual	Replacem	Hourly	Education
Code		Jobs	Jobs	Openings	ent Jobs	Earnings	Level
27-4032	Film and video editors	864	896	22	77	\$19.28	Bachelor's
							degree
							Degree plus
27-3021	Broadcast news analysts	510	527	19	76		work
							experience
27-3011	Radio and television announcers	840	852	37	172	\$11.91	Long-term on-
							the-job training
							Degree plus
27-2012	Producers and directors	3,528	3,584	111	500		work
							experience
	Total	5,742	5,859	188	825	\$19.14	

Occupational Change



SOC	Description	Regional	Regional %	State %	National %
Code	Description	Change	Change	Change	Change
27-4032	Film and video editors	32	4%	7%	2%
27-3021	Broadcast news analysts	17	3%	8%	6%
27-3011	Radio and television announcers	12	1%	1%	-3%
27-2012	Producers and directors	56	2%	4%	5%

Occupation Distribution



County	2008 Jobs
San Francisco, CA (6075)	2,190
Alameda, CA (6001)	1,036
Santa Clara, CA (6085)	906
San Mateo, CA (6081)	632
Marin, CA (6041)	492
Contra Costa, CA (6013)	487

Data Sources and Calculations

Occupation Data

Organizing regional employment information by occupation provides a workforce-oriented view of the regional economy. EMSI's occupation data are based on EMSI's industry data and regional staffing patterns taken from the Occupational Employment Statistics program (U.S. Bureau of Labor Statistics). Wage information is partially derived from the American Community Survey. The occupation-to-program (SOC-to-CIP) crosswalk is based on one from the U.S. Department of Education, with customizations by EMSI.

State Data Sources

This report uses state data from the following agencies: California Labor Market Information Department.